Ultrasonic Diffuse, PNP or NPN Outputs Type M12





- M12 stainless steel housing
- Sensing distance: 25 200 mm
- Remote Teach by wire
- Outputs: 1 switching outputs PNP or NPN
- Setup of NO or NC via Remote teach
- Power supply: 10 to 30 VDC
- 8° beam angle
- · Protection: Short-circuit, reverse polarity, transients
- Protection degree IP 65
- M12 plug, 4 pin

Product Description

A self-contained multi function diffuse ultrasonic sensor with a sensing range of 25 to 200 mm. 1 switching output - easily set up for NO or NC switching modes and adjusted by teach-in - makes it ideal for level control tasks in a wide variety of applications. A Stainless steel

housing provides the perfect packaging for the sofisticated microprocessor controlled and digitally filtered sensor electronics. Excellent EMC performance and precision are typical features of this sensor based on true distance measurement.

Ultrasonic sensor Housing style Housing size Housing material Housing length Detection principle Sensing distance Output type Output configuration Connection Remote teach

Type Selection

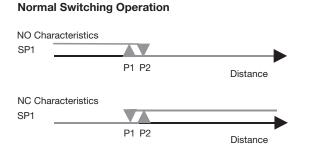
Housing dimensions	Connection	Rated operating dist. (S _n)	Outputs	Ordering no.
M12 x 79 mm	Plug M12, 4 pin	25-200 mm	1 x PNP, NO/NC	UA12BLD02PPM1TR
M12 x 79 mm	Plug M12, 4 pin	25-200 mm	1 x NPN, NO/NC	UA12BLD02NPM1TR

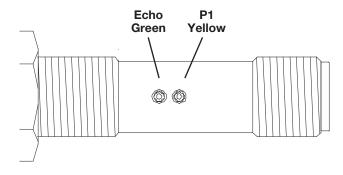
Technical Data

Rated operational volt. (U_)	10 to 30 VDC (ripple included)	Operating frequency	20 Hz
	(11 /	<u> </u>	
Ripple	10%	Carrier Frequency	400 kHz
Output current (la)	max. 100 mA (continuous)	Response time	10 ms (target speed 1 m/s)
No-load supply current (I)	≤ 35 mA		25 ms (step response)
Protection	Short-circuit, transients and reverse polarity	Hysteresis (H) (differential travel)	2%
		Repetability	0.3 mm
Rated insulation voltage	> 1 kV	Temperature compensation	Yes
Output	1 PNP or NPN open coll. NO or NC via Teach	Beam angle	12°
		Ambient temperature	
Power-on delay	< 400 ms	Operating and Storage	-20° to +70°C (-4° to +158°F)
Voltage drop (U _d)	< 1.4 V	Degree of protection	IP 65
Off-state current (I _r)	< 100 µA	Housing material	Stainless steel
Indication	Set points, 1 LED, yellow Echo, 1 LED, green	Connection Cables for plug (M1)	Plug M12, 4-pin CONB14 series
Rated operating distance	25-200 mm	Weight	22 g
		Tightening torgue	15 Nm
		CE-marking	Yes



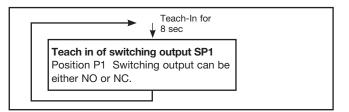
Switching Operation





Teach in of output

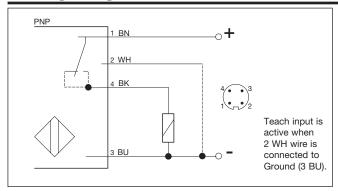
All these functions may be programmed/taught by means of the Teach-in input (pin 2) present in the connector. Each mode has a unique indication using the Echo, P1 and P2 LEDs. The programming/Teach-In procedure is shown in the following flow diagram:

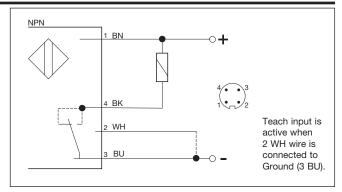


Normal function:

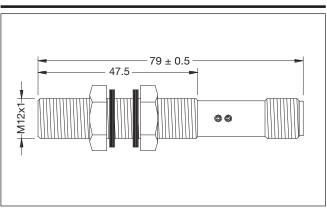
The Echo LED is ON when an echo is received (alignment LED). P1 LED is indicating status of the switching output.

Wiring Diagram

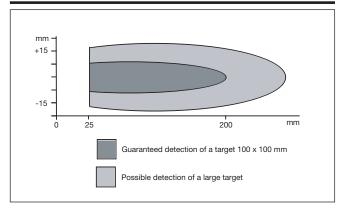




Dimensions



Detection Range





Teach-in procedure

Normal switching function

The Teach-In function

When - in the following paragraphs, the term "Activate Teach-In" is used, this means: make contact between the Teach-in wire and GND wire once (ON-OFF) - could be done with an externally mounted switch.

When - in the following paragraphs, the term "Hold Teach-In" is used, this means: make contact between the Teach-in wire and GND wire (ON) - could be done with an externally mounted switch.

Teach-In of P1 (SP1 position)

Hold Teach-In for 8 seconds until SP and Echo LED's start flashing 2 times per second.

The sensor is now in teach mode for SP:

SP LED will now flash once per second and the Echo LED returns to normal function (alignment LED).

The Teach-In function is now open for 1 minute to do the programming of SP.

Place the target at the desired position.

Activate Teach-in: SP is now programmed.

Sensor returns to normal function with new value for Switching output.

Switching output characteristics can be selected during teaching of the set point. If activating the Teach-In as the LED is ON – the switching output will have NO characteristics, if doing this as the LED is OFF, the switching output will have NC characteristics.

Installation Hints

