Photoelectrics Diffuse-reflective, Background Suppression Type PH18CNB20...





- · Miniature sensor range
- Range: 200 mm
- Sensitivity adjustment by potentiometer
- Modulated, red light 625 nm
- Supply voltage: 10 to 30 VDC
- Output: 100 mA, NPN or PNP preset
- Make and break switching function
- LED indication for output and power ON
- Protection: reverse polarity, short circuit and transients
- Cable and plug versions
- Excellent EMC performance
- Excelent colour matching



Product Description

The PH18CNB20... is part of a family of inexpensive general purpose diffuse reflective sensors with backgrund suppression in industrial standard 18 mm cylindrical and square ABS housing.

The sensors are useful in applications where high-accuracy detection as well as small size is required.

Compact housing and high power LED for excellent performance-size ratio.

The potentiometer used for adjustment of the sensitivity makes the sensors highly flexible. The output type is NPN or PNP and the output switching function is NO and NC.

Ordering Key PH18CNB20NAM1SA

<u> </u>	PRIOCINDZUNAMISA
Туре	
Housing style ———	
Housing size —	
Housing material ———	
Housing length ———	
Detection principle ——	
Sensing distance ———	
Output type ————	
Output configuration—	
Connection type ———	
Sensitivity adjustment —	

Type Selection

Housing style	Range S _n	Connection	Ordering no. NPN Make and break switching	Ordering no. PNP Make and break switching
M18 Square type	200 mm	Cable	PH 18 CNB 20 NASA	PH 18 CNB 20 PASA
M18 Square type	200 mm	Plug	PH 18 CNB 20 NAM1SA	PH 18 CNB 20 PAM1SA
M18 Square type	200 mm	Pigtail	PH 18 CNB 20 NAT1SA	PH 18 CNB 20 PAT1SA

Specifications

Rated operating distance (S _n)	Up to 200 mm, reference target: Kodak test card R27, white, 90% reflective, 100 x 100 mm
Maximum detecting distance	
White object 90% refl.	≤ 200 mm
Grey object 18% refl.	≤ 200 mm
Black object 6% refl.	≤ 150 mm
Blind zone	8 mm
Sensitivity control	Adjustable by potentiometer
Electrical adjustment	210°
Mecanical adjustment	240°
Temperature drift	≤ 0.2%/°C
Hysteresis (H)	≤ 10%
Rated operational volt. (U _B)	10 to 30 VDC
	(ripple included)
Ripple (U _{rpp})	≤ 10%
Output current	
Continuous (I _e)	≤ 100 mA
Short-time (I)	≤ 100 mA
•	

(max. load capacity 100 nF) No load supply current (I _o)	≤ 20 mA @ U _B max ≤ 40 mA @ U _B min	
Minimum operational current (I _m)	≤ 0.5 mA	
OFF-state current (I _r)	≤ 100 µA	
Voltage drop (U _d)	≤ 2 VDC @ I _e max	
Protection	Short-circuit, reverse polarity and transients	
Light source	InGaAIP, LED, 625 nm	
Light type	Red, modulated	
Emitter angle	± 3° @ half sensing distance	
Ambient light	30.000 lux Incandescent lamp	
Operating frequency (f)	≤ 500 Hz	
Response time OFF-ON (t _{ON}) ON-OFF (t _{OFF})	≤ 1 ms ≤ 1 ms	
Power ON delay (t _v)	≤ 100 ms	
Output function	Open collector NPN or PNP	



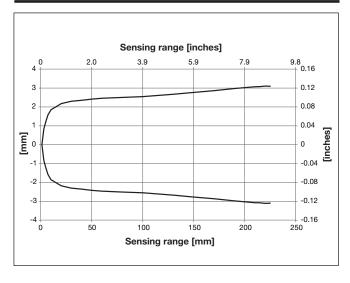
Specifications (cont.)

Output switching function	N.O. and N.C.	Housing material	
Indication Output ON Power ON	LED, yellow LED, green	Body Backpart Front material Cable gland	ABS, grey PC-Transparent PMMA, red POM, Black
Environment Installation category	III (IEC 60664/60664A; 60947-1)	Trimmer shaft Locknuts Mounting bracket	POM, Dark Grey PP, black PPA, black
Pollution degree Degree of protection	3 (IEC 60664/60664A; 60947-1) IP 67, IP 69K* (IEC 60529; 60947-1)	Connection Cable Plug	PVC, grey 4 x 0.25 mm ² , Ø = 4.5 mm M12, 4-pin
Ambient temperature Operating Storage	-25° to +60°C (-13° to +140°F) -40° to +70°C (-40° to +158°F)	Pigtail	(CONB14NF-series) PUR, grey, 30 cm 4 x 0.25 mm ² , Ø = 4.5 mm
Vibration	10 to 150 Hz, 1.0 mm/15 G (IEC 60068-2-6)		M12, 4-pin (CONB14NF-series)
Shock Reted insulation valtage	30 g / 11ms, 3 pos, 3 neg per axis (IEC 60068-2-6, 60068-2-32)	Weight Cable version Pigtail version Plug version	≤ 85 g ≤ 40 g ≤ 25 g
Rated insulation voltage	≤ 500 VAC (rms) IEC protection class III (III)	CE-marking	Yes
	•	Approvals	cULus (UL508) Supply class 2

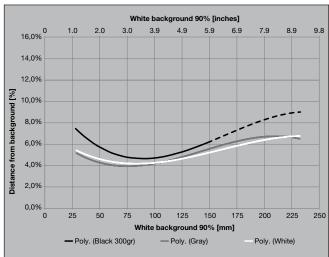
^{*} The IP69K test according to DIN 40050-9 for high-pressure, high-temperature wash-down applications. The sensor must not only be dust tight (IP6X), but also able to withstand high-pressure and steam cleaning. The sensor is exposed to high pressure water from a spray nozzle that is fed with 80°C water at 8'000–10'000 KPa (80–100bar) and a flow rate of 14–6L/min. The nozzle is held 100 –150 mm from the sensor at angles of 0°, 30°, 60° and 90° for 30s each. The test device sits on a turntable that rotates with a speed of 5 times per minute. The sensor must not suffer any damaging effects from the high pressure water in appearance and function.



Detection Diagram

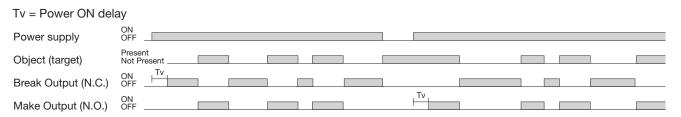


Sensing Conditions

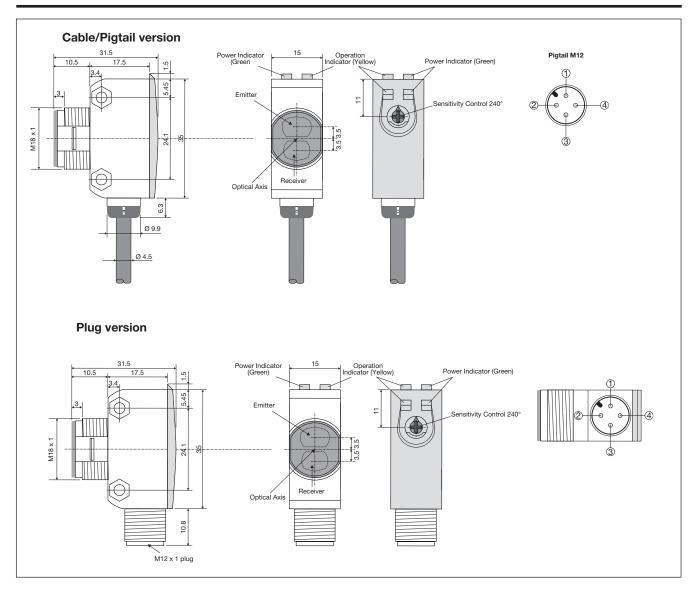




Operation Diagram

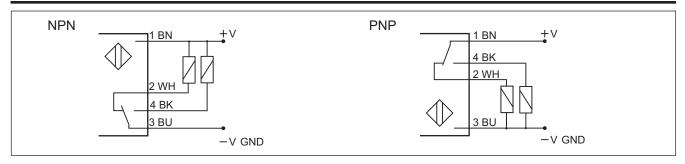


Dimensions





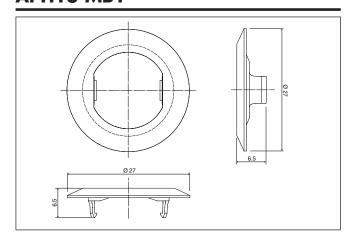
Wiring Diagrams



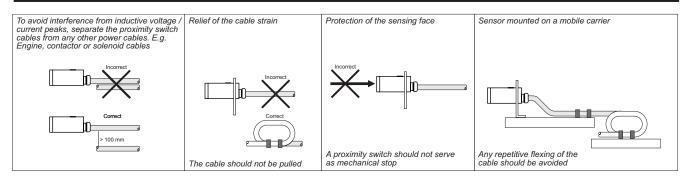
Mounting Systems



APH18-MB1



Installation Hints





Delivery Contents

- Photoelectric switch: PH18CNB20 ...
- Installation instruction on plastic bag
- Screwdriver
- Mounting bracket APH18-MB1
- 2 M18 locknuts
- Packaging: Plastic bag

Accessories

• Connector type CONG1A.. / CONB14NF.. series