Specifications are subject to change without notice (17.04.2013)

Photoelectrics Fork Sensor for Lifts Type PF74CNT30B.



Product Description

The PF74CNT30., sensor family comes in a compact 15 x 60 x 74 mm reinforced polycarbonate housing. The sensor is designed for Elevator applications for lift

car leveling, floor count, over-

The sensor comes in two ver-

sions with push-pull output in either N.O. or N.C. for the NPN or PNP output state. The sensor has a high immunity to environmental conditions such as dust, ambient light and the high switching frequency makes it suitable for high speed Elevators.

,	Photoel	ectric	Fork	Sensor
	1 1101000	COUIO		001301

- Gap: 30 mm
- Modulated, infrared light 940 nm •
- Supply voltage: 24 VDC ± 20%
- Output: 100 mA, NPN / PNP Push-Pull
- Make and break switching function
- LED indication for output, stability and power ON
- Protection: reverse polarity, short circuit and transients
- Cable version
- **Excellent EMC performance** •
- High immunity against dust

CE

Ordering Key

Type Housing style Housing size Housing material Sensing principle Fork opening Output type Output function

Type Selection

shoot and redundancy.

Housing W x H x D	Range Sn	Connection	Ordering no. PNP N.O., NPN N.C.	Ordering no. PNP N.C., NPN N.O.	
15 x 74 x 60 mm	30 mm	Cable	PF 74 CNT 30 BC	PF 74 CNT 30 BO	

Specifications

Sensing gap (S _n)	≤ 30 mm
Excess gain	≥ 50 (500%)
Blind zone	0 mm
Sensitivity	No sensitivity control
Temperature drift	$\leq 0.7\%/^{\circ}C \pm 20\%$
Hysteresis (H)	5 to 20%
Rated operational volt. (U_B)	19.2 to 28.8 VDC (ripple included)
Ripple (U _{rpp})	≤ 10%
Output current Continuous (I _e) Short-time (I)	≤ 100 mA ≤ 100 mA (max. load capacity 100 nF)
No load supply current (I_o)	\leq 30 mA @ U _B max \geq 25 mA @ U _B min
Minimum operational current (Im)	0 mA
Voltage drop (U _d)	\leq 1.5 VDC @ I _e max
Protection	Short-circuit, reverse polarity and transients
Light source	InGaAIP, LED, 940 nm
Light type	Infrared, modulated
Minimum object Vertical (V) single object Vertical (V) multiple object Horisontal (H) single object	2 mm See fig. 1 3 mm

2.0 x 0.4 mm
13 x 6 mm @ 30 mm
≤ 100,000 lux
≤ 1100 Hz
≤ 400 µs
≤ 500 µs
≤ 100 ms
Push-pull by sensor type
PNP N.C., NPN N.O. PNP N.O., NPN N.C. LED, yellow LED, green, see curve for condition of stability
III (IEC 60664/60664A; 60947-1) 3 (IEC 60664/606664A; 60947-1) IP 65 (IEC 60529; 60947-1)



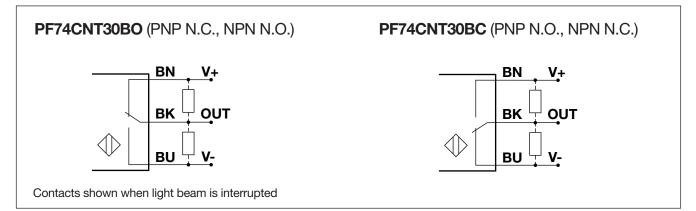
PF 74 CNT 30 BC

CARLO GAVAZZI

Specifications (cont.)

Ambient temperature Operating Storage	-25° to +60°C (-13° to +140°F) -40° to +70°C (-40° to +158°F)	Housing material Body Cover	Polycarbonate (PC), black Polycarbonate (PC), grey	
/ibration 10 to 150 Hz, 1.0 mm/15 G (IEC 60068-2-6)		LED window	Polycarbonate (PC), transparent	
Shock	30 g / 11ms, 3 pos, 3 neg per axis (IEC 60068-2-6, 60068-2-32)	Cable outlet Connection Cable	TPE, black PVC, grey, 5 m	
Rated insulation voltage< 50 VDC		Weight	$3 \times 0.5 \text{ mm}^2$, $\emptyset = 5.6 \text{ mm}$ $\leq 225 \text{ g}$	
		CE-marking	Yes	

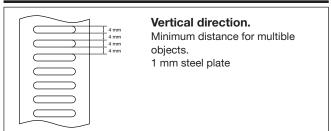
Wiring Diagrams



Operation Diagram

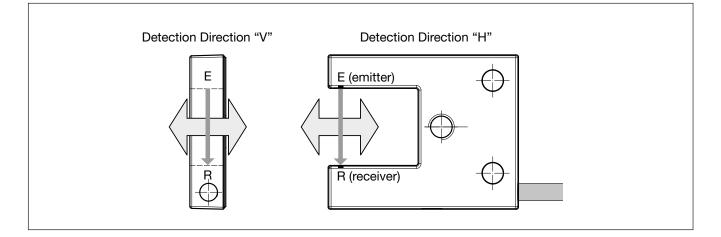
t = Power ON delay				
Power supply present				
Object present (lightbeam interrupted		[
Yellow LED	ŀ	t		
PF74CNT30BO Output Sink (NPN output active)		t	[
Output Source (PNP output active)]		
PF74CNT30BC Output Sink (NPN output active)		[
Output Source (PNP output active)	ŀ	t		

Fig. 1

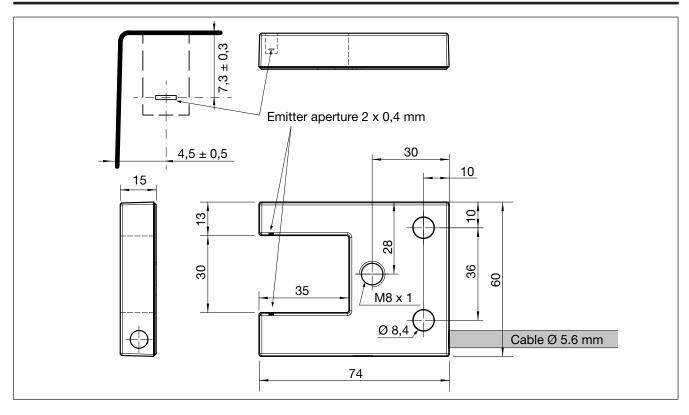


CARLO GAVAZZI

Detection Direction

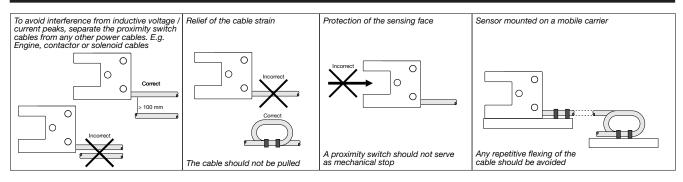


Dimensions





Installation Hints



Delivery Contents

- Photoelectric switch: PF74CNT30B.
- Installation instruction: Print on plastic bag
- Packaging: Plastic bag