Photoelectrics Diffuse-reflective, Background Suppression Type PA18CAB20...

Range: 200 mm

- Sensitivity adjustment by potentiometer
- Modulated, red light 625 nm

Miniature sensor range

- Supply voltage: 10 to 30 VDC
- Output: 100 mA, NPN or PNP preset
- Make and break switching function
- LED indication for output and power ON
- · Protection: reverse polarity, short circuit and transients
- Cable and plug versions
- Excellent EMC performance
- Excelent colour matching



Product Description

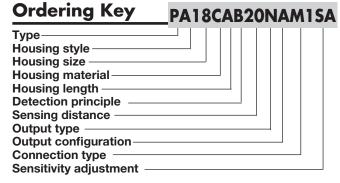
The PA18CAB20... is part of a family of inexpensive general purpose diffuse reflective sensors with backgrund suppression in industrial standard 18 mm cylindrical ABS housing.

The sensors are useful in applications where highaccuracy detection as well as small size is required. Compact housing and high power LED for excellent performance-size ratio.

ZI

The potentiometer used for adjustment of the sensitivity makes the sensors highly flexible.

The output type is NPN or PNP and the output switcing function is NO and NC.



Type Selection

Housing style	Range S _n	Connection	Ordering no. NPN Make and break switching	Ordering no. PNP Make and break switching
M18 Axial type	200 mm	Cable	PA 18 CAB 20 NASA	PA 18 CAB 20 PASA
M18 Axial type	200 mm	Plug	PA 18 CAB 20 NAM1SA	PA 18 CAB 20 PAM1SA

Specifications

Rated operating distance (S _n)	Up to 200 mm, reference target: Kodak test card R27, white, 90% reflective, 100 x 100 mm	No Mini OFF
Maximum detecting distance White object 90% refl. Grey object 18% refl. Black object 6% refl.	≤ 200 mm ≤ 200 mm ≤ 150 mm	Volt Pro
Blind zone	10 mm	Ligh
Sensitivity control Electrical adjustment Mecanical adjustment	Adjustable by potentiometer 210° 240°	Ligł Emi Aml
Temperature drift	≤ 0.2%/°C	
Hysteresis (H)	≤ 10%	Ope
Rated operational volt. (U_B)	10 to 30 VDC (ripple included)	Res OF
Ripple (U _{rpp})	≤ 10%	10
Output current Continuous (I _e) Short-time (I)	≤ 100 mA ≤ 100 mA (max. load capacity 100 nF)	Pov Out Op Out

No load supply current (I_o)	≤ 20 mA @ U _B max ≤ 40 mA @ U _B min
Minimum operational current (I _m)	≤ 0.5 mA
OFF-state current (I _r)	≤ 100 µA
Voltage drop (U _d)	\leq 2 VDC @ I _e max
Protection	Short-circuit, reverse polarity and transients
Light source	InGaAIP, LED, 625 nm
Light type	Red, modulated
Emitter angle	± 3.0° @ half sensing distance
Ambient light	≤ 30,000 lux, incandescent lamp
Operating frequency (f)	≤ 500 Hz
Response time	
OFF-ON (t _{on})	≤ 1 ms
ON-OFF (t _{OFF})	≤ 1 ms
Power ON delay (t _v)	≤ 100 ms
Output function	
Open collector	NPN or PNP
Output switching function	N.O. and N.C.



Specifications (cont.)

CARLO GAVAZZI

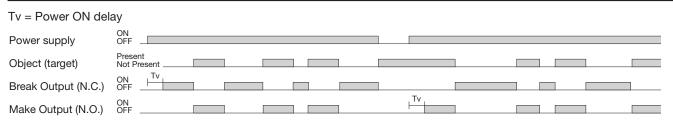
Indication	
Output ON	LED, yellow
Power ON	LED, green
Environment	
Installation category	III (IEC 60664/60664A; 60947-1)
Pollution degree	3 (IEC 60664/60664A; 60947-1)
Degree of protection	IP 67, IP 69K* (IEC 60529; 60947-1)
Ambient temperature	
Operating	-25° to +60°C (-13° to +140°F)
Storage	-40° to +70°C (-40° to +158°F)
Vibration	10 to 150 Hz, 1.0 mm/15 G (IEC 60068-2-6)
Shock	30 g / 11ms, 3 pos, 3 neg per axis (IEC 60068-2-6, 60068-2-32)
Rated insulation voltage	≤ 500 VAC (rms) IEC protection class III

Housing material Body Front material Cable gland Trimmer shaft Locknuts Mounting bracket	ABS, grey PMMA, red POM, Black POM, Dark Grey PBTP, black PPA, black
Connection Cable Plug	PVC, grey, 2 m 4 x 0.25 mm², Ø = 4.5 mm M12, 4-pin (CONB14NF-series)
Weight Cable version Plug version CE-marking Approvals	 ≤ 85 g ≤ 25 g Yes cULus (UL508) supply class 2

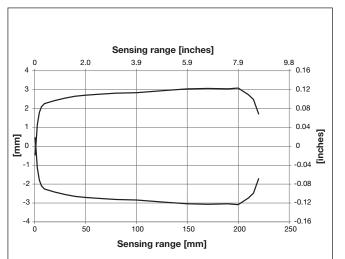
* The IP69K test according to DIN 40050-9 for high-pressure, high-temperature wash-down applications. The sensor must not only be dust tight (IP6X), but also able to withstand high-pressure and steam cleaning. The sensor is exposed to high pressure water from a spray nozzle that is fed with 80°C water at 8'000–10'000 KPa (80–100bar) and a flow rate of 14–6L/min. The nozzle is held 100–150 mm from the sensor at angles of 0°, 30°, 60° and 90° for 30s each. The test device sits on a turntable that rotates with a speed of 5 times per minute. The sensor must not suffer any damaging effects from the high pressure water in appearance and function.



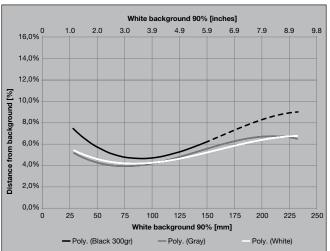
Operation Diagram



Detection Diagram




Sensing Conditions

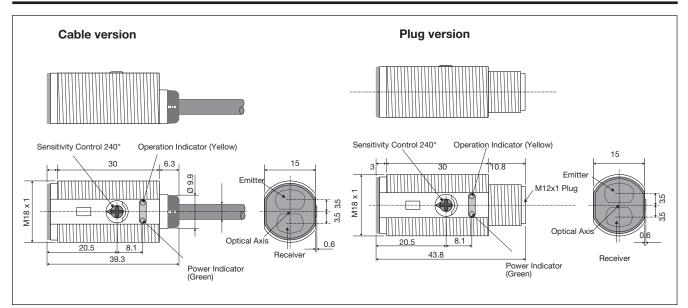


CARLO GAVAZZI

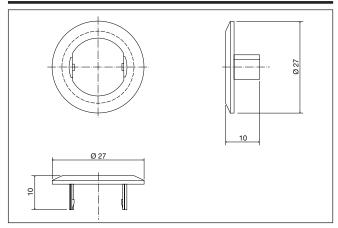
Wiring Diagrams



Dimensions

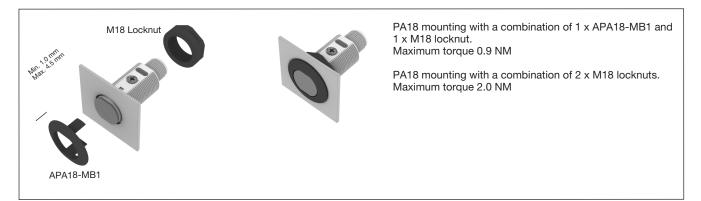


APA18-MB1

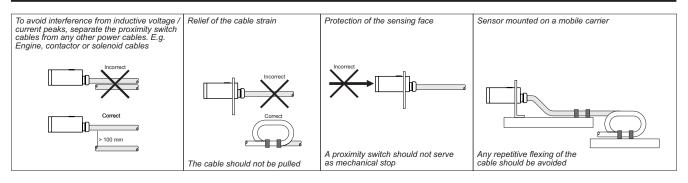




Mounting Systems



Installation Hints



Delivery Contents

- Photoelectric switch: PA18CAB20 ...
- Installation instruction on plastic bag
- Screwdriver
- Mounting bracket APA18-MB1
- 2 M18 locknuts
- Packaging: Plastic bag

Accessories

• Connector type CONG1A.. / CONB14NF.. series