Proximity Sensors Capacitive Flat Pack Polycarbonate Housing Type EC 5525, DC







- Featuring TRIPLESHIELD™ sensor protection
- Adjustable sensing distance 4-25 mm
- Rated operational voltage: 10-40 VDC
- Output: DC 200 mA, NPN or PNP
- Make and break switching function, LED indication
- Capacitive, Inductive and Photoelectric flat pack series in PC housing, IP 67
- High noise immunity

Connection type

- Universal flush and non-flush mountable
- Plug and cable versions

Product Description

Capacitive proximity switches with sensing distance 16 mm flush mounted and sensing distance 25 mm non-flush mounted by adjustment. 4-wire DC output with both make (NO) and break (NC)

switching. Flat pack housing, size (WxHxD) 35 x 55 x 15 mm made in polycarbonate. Easy mounting with only two M4 screws. Ideal for use in material handling and plastic machinery applications.

Ordering Key Capacitive proximity switch Housing Rated operational distance Output type Housing material

Type Selection

Housing	Rated operating dist. (S _n) ¹⁾ Flush/non-flush	Ordering no.	Ordering no.	Ordering no.	Ordering no.
dimensions		NPN/cable	NPN/plug	PNP/cable	PNP/plug
W x H x D		Make & break swit.			
35 x 55 x 15	16/25 mm	EC 5525 NPAP	EC 5525 NPAP-1	EC 5525 PPAP	EC 5525 PPAP-1

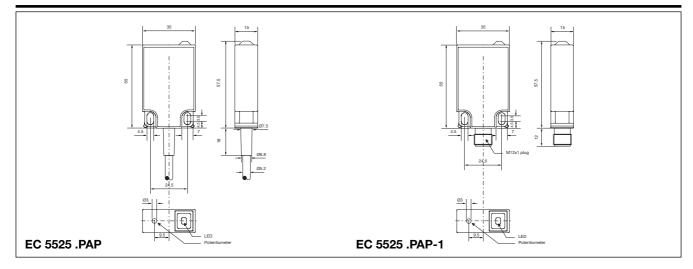
¹⁾ Object: Grounded steel plate

Specifications

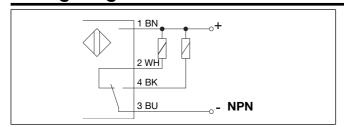
Rated operating dist. (S _n)	4 to 25 mm	Frequency of operating	5011-
	factory set at 25 mm	cycles (f)	50 Hz
Sensitivity	Adj. 270° single turn pot.meter	Indication for output ON	LED, yellow
Effective operating dist. (S _r)	$0.9 \times S_n \le S_r \le 1.1 \times S$	Environment	
Usable operating dist. (S _u)	$0.8 \; x \; S_r \leq S_n > 1.2 \; x \; S_r$	Degree of protection	IP 67 (Nema 1, 3, 4, 6, 13)
Repeat accuracy (R)	≤5%	Temperature	25 to 190°C / 12 to 1176°F\
Hysteresis (H)	3 to 20% of sensing distance	Operating temperature Storage temperature	-25 to +80°C (-13 to +176°F) -40 to +85°C (-40 to +185°F)
Rated operational volt. (U _B)	10 to 40 VDC (ripple incl.)	Housing material	Polycarbonate (PC), grey
Ripple	≤ 10%	Connection	. ,
Rated operational current (I _e) Continuous	≤ 200 mA	Cable	Grey, 2 m, 4 x 0.34 mm ² Oil proof, PVC
No-load supply current (I _o)	≤ 10 mA (no load)	Plug (-1)	M12 x 1
Voltage drop (U _d)	≤ 2.5 VDC at max. load	Cable for plug (-1)	CON.1A-series
Protection	Reverse polarity, short-circuit, transients	Weight (incl. nuts)	125 g (cable version) 40 g (plug version)
	oner eneat, transiente	Approvals	UL, CSA
		CE-marking	Yes

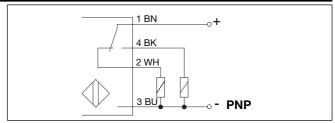


Dimensions



Wiring Diagrams





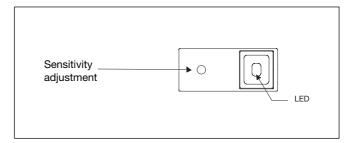
Adjustment Guide

The environments in which capacitive sensors are installed can often be unstable regarding temperature, humidity, object distance and industrial (noise) interference. Because of this, Carlo Gavazzi offers as standard features in all TRIPLESHIELD™ capacitive sensors a user-friendly sensitivity adjustment instead of having a fixed sensing range, extended

sensing range to accommodate mechanically demanding areas, temperature stability to ensure minimum need for adjusting sensitivity if temperature varies and high immunity to electromagnetic interference (EMI).

Note:

Sensors are factory set (default) to maximum rated sensing range.



Installation Hints

Capacitive sensors have the unique ability to detect almost all materials, either in liquid or solid form. Capacitive sensors can detect metallic as well as non-metallic objects, however, their traditional use is for non-metallic materials such as:

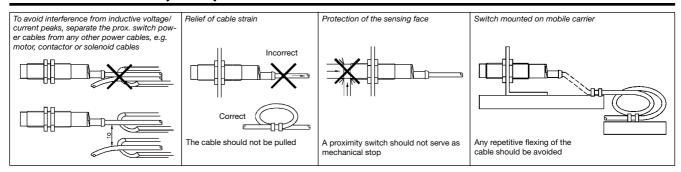
Plastic Industry
 Resins, regrinds or moulded products.

- Chemical Industry
 Cleansers, fertilisers, liquid
- soaps, corrosives and petrochemicals.
- Wood Industry
 Saw dust, paper products, door and window frames.
- Ceramic & Glass Industry Raw material, clay or finished products, bottles.
- Packaging Industry Package inspection for level or contents, dry goods, fruits and vegetables, dairy products

Materials are detected due to their dielectric constant. The bigger the size of an object, the higher the density of material, the better or easier it is to detect the object. Nominal sensing distance for a capacitive sensor is referenced to a grounded metal plate (ST37). For additional information regarding dielectric ratings of materials please refer to Technical Information.



Installation Hints (cont.)



Delivery Contents

- Capacitive switch: EC55.. PAP(-1)
- Screw driver
- Packaging: Cardboard box
- Installation & Adjustment Guide

Accessories

• Plugs CON.1A.. serie

For further information refer to "Accessories".