
Timers Multifunction Type FMB01



Product Description

Multifunction timer with 7 functions and selectable time range from 0.05 seconds to 300 hours.

48 x 48 mm for front panel mounting and on 11-pin socket.

Type Selection

Mounting	ounting Output	
Front or socket	DPDT	11-pin

Time Specifications

Time ranges Knob selectable			
Full scale 12	0.02 0.2 2 0.2 2 0.2 2 0.2 2	to to to to to to	1.2s 12s 120s 12min 120min 12h 120h
Full scale 30	0.05 0.5 5 0.5 5 0.5 5 5	to to to to to to	3s 30s 300s 30min 300min 30h 30h
Setting accuracy	$\pm5\%$ on full scale ±50 ms		
Repeatability	± 0.2% on full scale or ± 200 ms		
Time variation Within rated power supply Within ambient temperature	≤ 0.05%/V ≤ 0.2%/°C		
Reset Power supply interruption Pulse width	>100 ms > 50 ms		

- Time range 0.05 s to 300 h
- Knob selection of time range
- Knob adjustable time setting
- Knob selection of operating mode (7 functions):
 - Op delay on operate
 - Rb symmetrical recycler OFF first
 - R symmetrical recycler ON first
 - Id double interval
 - Dr delay on release
 - In interval
 - lo interval on trigger open
- Manual start
- Gate and reset inputs
- Repeatability: ±0.2% on full scale
- Output: 8 A DPDT relay
- 48 x 48 mm housing for front panel mounting
- 11 pin socket
- LED indication for relay status and power supply ON

Ordering Key

Housing	
Function ——	
Type	
Item number	
	-
Output	-
Power supply –	_

Supply: 12 to 240 VAC/DC

FMB01DW24

Output Specifications

Output Rated insulation voltage	DPDT relay 250 VAC	
Contact ratings (AgSnO ₂) Resistive loads AC 1 DC 12	μ 8 A @ 250 VAC 5 A @ 24 VDC	
Small inductive loads AC 15 DC 13	2.5 A @ 250 VAC 2.5 A @ 24 VDC	
Mechanical life	\geq 30 x 10 ⁶ operations	
Electrical life	\geq 10 ⁵ operations (at 8 A, 250 V, cos ϕ = 1)	
Operating frequency	\leq 3600 operations/h	
Dielectric strength Dielectric voltage Rated impulse withstand volt.	≥ 2 kVAC (rms) 4 kV (1.2/50 μs)	

Supply Specifications

Power Supply Rated operational voltage throuhgt terminals: 2, 10	Overvoltage cat II (IEC 60947-1) 12 to 240 VDC + 10% - 15% 12 to 240 VAC + 10% -15%, 45 to 65 Hz
Power consuption Rated operational power AC DC	3 VA 1.5 W

1

CARLO GAVAZZI

FMB 01 D W24

CARLO GAVAZZI

General Specifications

Indication for Power supply On Output relays ON	LED, green LED, yellow (flashing when timing)	Weight Approvals CE marking	Approx. 95 g UL, CSA Yes
Environment Degree of protection Operating temperature Storage temperature	IP 50 (front panel) -10 to +55 °C, R.H. < 85% -10 to +55 °C, R.H. < 85%	EMC Immunity Emission Timer specifications	Electromagnetic Compatibility According to EN 61000-6-2 According to EN 61000-6-3 According to EN 61812-1
Housing Dimesions Material	48 x 48 mm PA66		

Mode of Operation

Function Op

Delay on operate The time period begins as soon as the trigger contact is closed. At the end of the set delay time the relay operates and doesn't release until the power supply is disconnected.

The trigger contact is invalid while the timer is in operation.

Function Rb Symmetrical recycler (OFF first)

The time period begins as soon as the input contact is closed. The relay is OFF during the set delay period, after this time it operates for the same time period. This sequence continues with equal OFF- and ON- time periods until power supply is interrupted.

Function R Symmetrical recycler (ON first)

The relay operates and the time period begins as soon as the input contact is closed. After the set delay period the relay releases for the same time period. This sequence continues with equal ON- and OFF- time periods until power supply is interrupted.

Function Id Double interval

The relay operates and the time period begins as soon as the trigger contact is closed. The relay releases at the end of this period or when the power supply is disconnected. When the trigger contact is opened the relay operates again for the set delay period. If the trigger contact is opened before the end of the first time period the second one begins; if the trigger contact is closed before the end of the second time period the relay keeps ON and the first time period begins again.

Function Dr Delay on release

The relay operates as soon as the trigger contact is closed. The time period begins when the trigger contact is opened. The relay releases at the end of the set delay time or when the power supply is disconnected. The relay operates again when the input conctact is closed again. If it is opened before the end of the delay time the relay keeps ON, a new time period begins as soon as the contact is closed again.

Function In Inteval

The relay operates and the time period begins as soon

as the trigger contact is closed. The relay releases at the end of this period or when the power supply is disconnected. The relay operates again when the trigger contact is closed again. If the trigger conctact is closed before the end of the delay time, the device resets and a new time period starts.

Function lo

Inteval on trigger open

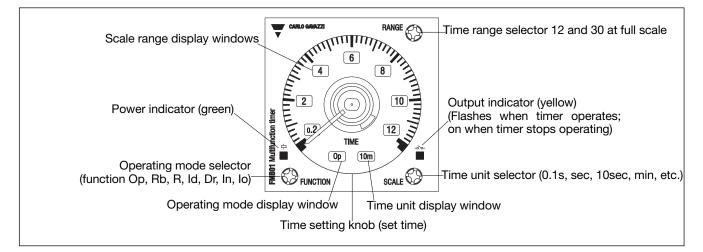
The relay operates and the time period begins as soon as the trigger contact is opened. The relay releases at the end of this period or when the power supply is disconnected. The relay operates again when the trigger contact is opened again. If the trigger conctact is opened before the end of the delay time, the device resets and a new time period starts.

Function and Time Setting


Lower left knob: Setting of function	Lower right knob: Time unit selector	Upper right knob: Time range selector	Centre knob: Time setting on absolute
Op - delay on operate Rb - symmetrical recycler (OFF first) R - simmetrical recycler (On first)	0.1s (0.1 secon sec (seconds) 10sec (10 second min (minutes) 10m (10 minute	(s)	scale
 Id - double interval Dr - delay on release In - interval Io - interval on trigger open 	hrs (hours) 10h (10 hours)		

CARLO GAVAZZI

Range and operation mode selection

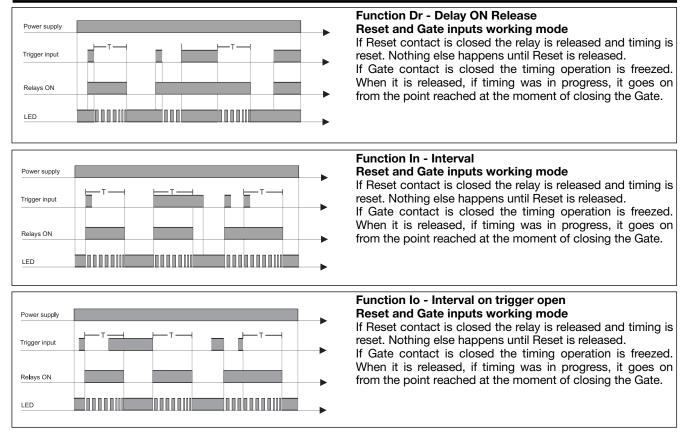


Operating Diagrams

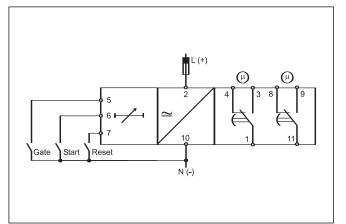




Operating Diagrams (cont.)



Wiring Diagrams



Dimensions

