
Accessories AC Split-Core Current Transformer

Type CTD-85 (max 30x80 mm)





Product Description

Split-core current transformer with bus-bar mounting facility.

Rated primary currents from 150 A to 2500 A.

- Bus-bar type split core current transformer
- Class 1 accuracy
- Currents from 150 A to 2500 A • Up to 10 Bus-bar isolated fixing screws
- Up to 10 Bus-bar isolated fixing screws
- Double screw terminals (up to 8-wire connections)
- Sealable terminal block covers
- Sealable fixing split-core screws

Ordering Key CTD-85 1500 5A XXX

Model	
Primary current ——	
Secondary current —	
Option	

Type Selection

Primary current	Secondary current
From 150A to 2500A	1A (on request)
(Refer to the Range Table)	5A

Option

XXX: none XTX: tropicalization (on request)

Input Specifications

Operating frequency	48 to 62 Hz
Max. system voltage	0.72 kV
Rated insulation level	3 kV/1 min. @ 50 Hz
Insulation class	E (max 75°C)
Short-time current rating I _{th} I _{dyn}	Typical 100 I_n /1 s 2.5 I_{th} The short-time thermal current I_{th} is anyway limited by the cable/bus-bar size
Extended current rating	Refer to the Range Table
Security factor (FS)	≤ 5 (Class: 1 and 3)

General Specifications

Standards	According to EN61869-2
Housing	PA66, self-extinguishing: UL 94 V-0
Mounting	Bus-bar mounting
Standard accessories	Two terminal block screws. Ten bus-bar fixing screws. Ten plastic caps for bus-bar fixing screws. Two sealable terminal block covers.
Special features	1 A secondary current, Tropicalization

Working temperature	-25°C to: refer to the Range Table (-13°F to: refer to the Range Table) (R.H. < 90% non condensing @ 40°C)
Storage temperature	-30°C to +70°C (-22°F to 158°F) (R.H. < 90% non condensing @ 40°C)
Approvals	CE. cURus and CSA (150A to 1000A)
Connection Cable cross section area	Screw type From 1.5 to 6 mm ² Min/Max screws tightening torque relevant to terminal block screws: From 1 to 2 Nm Max screws tightening torque relevant to the cable/bus-bar fixing screws: 0,3 Nm
Protection degree	IP00 (without sealable terminal covers) IP20 (with sealable terminal block covers + wire terminals)
Bus-bar size	Max. 30x80 mm
Weight	From 450 to 700 g

Output Specifications

Rated secondary current

5 A or 1 A



Range Table

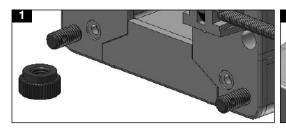
Model CTD-8S from 150A to 750A				
Primary Current	Temperature	Extended current rating	Burden (VA)	
Α			CL 1	CL 3
150	(@60°C/140°F)	120%	-	1.5
200	(@60°C/140°F)	120%	-	1.5
250	(@60°C/140°F)	120%	-	2
300	(@60°C/140°F)	120%	-	2
400	(@60°C/140°F)	120%	3	5
500	(@60°C/140°F)	120%	5	7
600	(@60°C/140°F)	120%	6	10
700	(@60°C/140°F)	120%	6	10
750	(@60°C/140°F)	120%	8	12

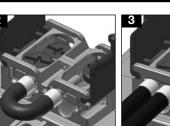
Model CTD-8S from 800A to 2500A				
Primary Current	Temperature	Extended current rating	Burden (VA)	
Α			CL 1	CL 3
800	(@60°C/140°F)	120%	8	12
1000	(@50°C/122°F)	120%	10	15
1200	(@50°C/122°F)	120%	12	15
1250	(@50°C/122°F)	120%	12	15
1500	(@50°C/122°F)	100% (+)	15	20
1600	(@50°C/122°F)	100% (*)	15	20
2000	(@50°C/122°F)	100% (*)	20	25
2500	(@40°C/104°F)	100% (*)	25	30

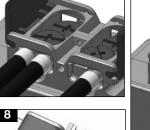
(*) A max overload of 120% for 1 min. every 30 min. is allowed. (+) A continuous overload of 120% of the range is allowed @ amb. temp. 40°C max.

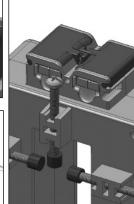
4

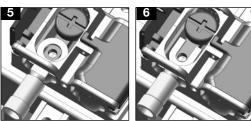
Benefits





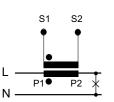






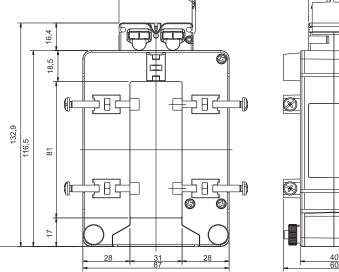
- Easy way to open and close the CT core by • the dedicate seleable screws (see figure 1).
- Bridging of current transformer output • without changing the connection of the secondary, so to avoid any output overvoltage during either the maintenance or the installation procedure (see figure 2).
- Easy output and earth connection (see fig. 3). • Multiple screws provided with isolation cap ٠
- screws to grant a strong and reliable fixing of the current transformer to the bus-bar (see figure 4).
- Screw terminals compatible with any kind of • wire terminals and protection of screw terminals using specific sealable covers to assure always the best safety (see figure 5-6-7-8).

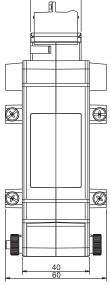
Wiring Diagram



Dimensions (mm) 43,5

151,4





30